



The HABAC Model for Smart Home IoT and Comparison to EGRBAC

Safwa Ameer Ravi Sandhu

SaT-CPS 2021

Institute for Cyber Security (ICS) Center for Security and Privacy Enhanced Cloud Computing (C-SPECC) Department of Computer Science University of Texas at San Antonio







- The Internet of Things (IoT) is a new technology paradigm envisioned as a global network of machines and devices capable of interacting with each other.
- One of the most popular domains for deploying smart connected devices is the smart home.









- In the literature, several AC models have been proposed for IoT in general. Most of them are built on RBAC or ABAC.
- Some researchers argue that RBAC is more suitable for IoT, since it is simpler in management and review, while ABAC is complex.
- Others argue that ABAC models are more scalable and dynamic, since they can capture different devices and environment contextual information.
- However, RBAC models can be extended, such as the recent EGRBAC model [4] for smart home IoT which can express environment and device characteristics.
- Hence, when it comes to smart homes, at this point it is not fully clear what is the benefit of ABAC over RBAC, and vice versa.







- Our intuitive insight is that a hybrid model will better capture smart home IoT AC requirements as this was already the case for traditional access control models.
- In order to further investigate this intuition our approach is to develop pure RBAC and pure ABAC based models explicitly defined to meet smart home challenges and compare their benefits and drawbacks.
- This comparison will provide insights to guide us in designing "optimal" hybrid models.





Threat Model



• Scope or threat model:

In smart houses we have two types of adversaries:

a- Outsider hacker who is trying to get digital or physical access to the house by exploiting system vulnerabilities.

b- The household members themselves. The insiders who have legitimate digital and physical access to the house, such as family members, guests, and workers.

The central focus of our work is making sure that those legitimate users get access only to what they are authorized to by the house owner.









- 1. Design, formalize ABAC based access control model for smart home loT (HABAC).
- 2. Analyze HABAC model relative to the previously published EGRBAC model [4]. Compare the theoretical expressive power of these models by:
 - a. Introduce HABAC configuration that translates EGRBAC policies in a manner that they can be implemented by HABAC.
 - b. Provide an algorithm to convert an HABAC specification to EGRBAC.
 - c. Discuss the insights for practical deployment of these models resulting from these constructions.



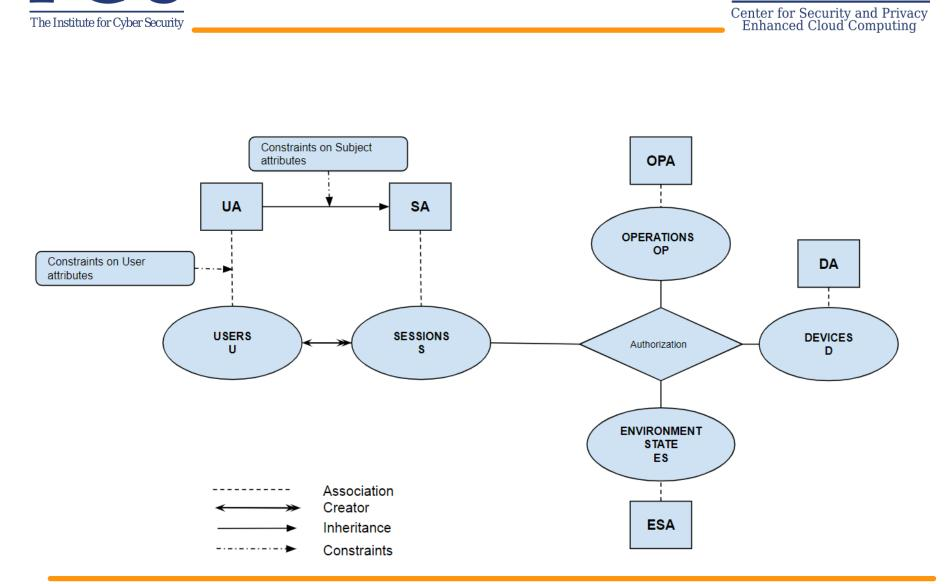


Our Contribution



- 1. Design, formalize ABAC based access control model for smart home IoT (HABAC).
- 2. Analyze HABAC model relative to the previously published EGRBAC model [4]. Compare the theoretical expressive power of these models by:
 - a. Introduce HABAC configuration that translates EGRBAC policies in a manner that they can be implemented by HABAC.
 - b. Provide an algorithm to convert an HABAC specification to EGRBAC.
 - c. Discuss the insights for practical deployment of these models resulting from these constructions.





The HABAC Model

I·C·S

World-Leading Research with Real-World Impact!



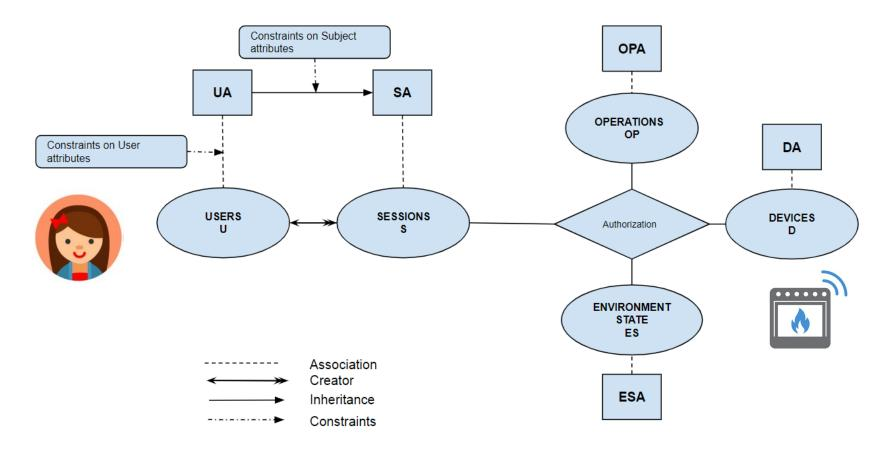
C·SPECC







The goal is to : Authorize teenagers (Anne) to use dangerous kitchen devices (Oven) only when one of the parents is in the kitchen.

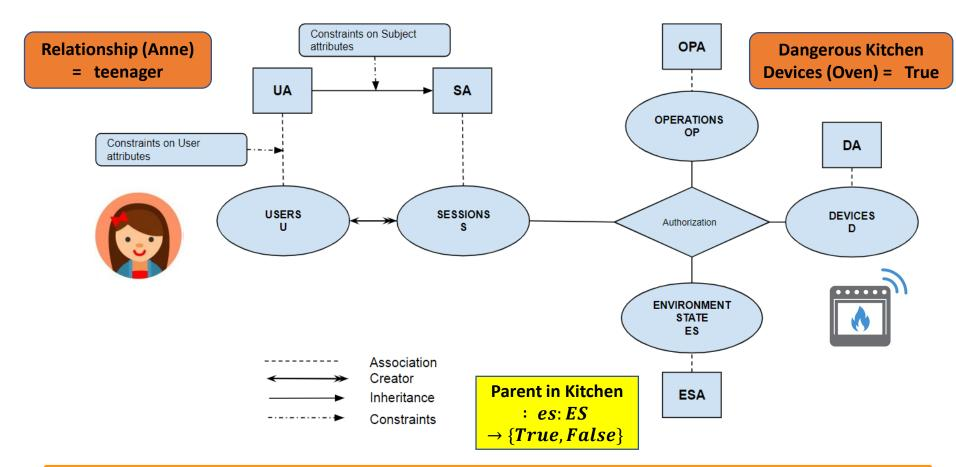




Use Case



Computer Science



I.C.S

The Institute for Cyber Security



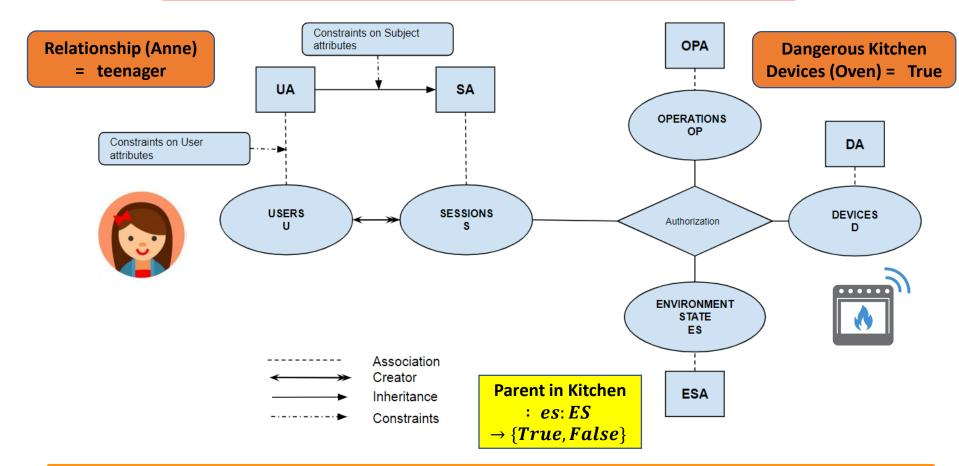




Center for Security and Privacy Enhanced Cloud Computing

Add the authorization rule:

(Relationship(s) = teenager ∧ ParentInKitchen(current) = True∧ DangerouseKitchenDevices(d) = True)∨







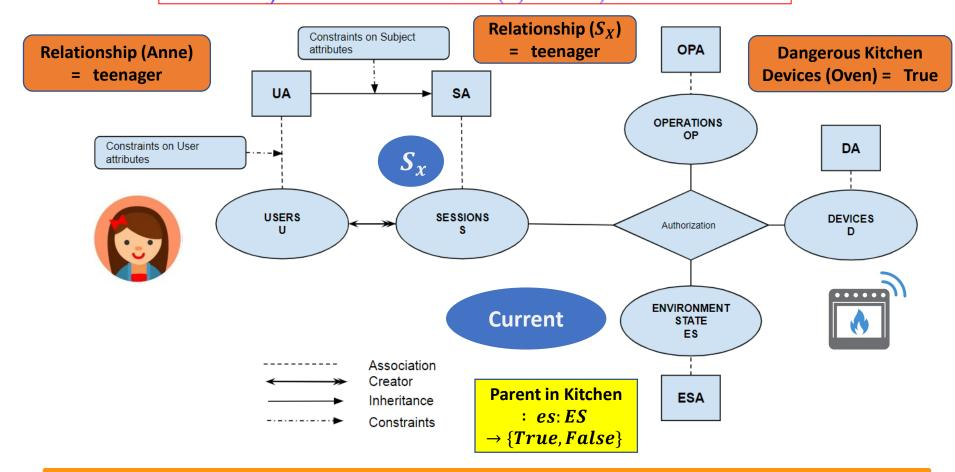




Center for Security and Privacy Enhanced Cloud Computing

Check the authorization policy:

 $(Relationship(s) = teenager \land ParentInKitchen(current) = True \land DangerouseKitchenDevices(d) = True) \lor$







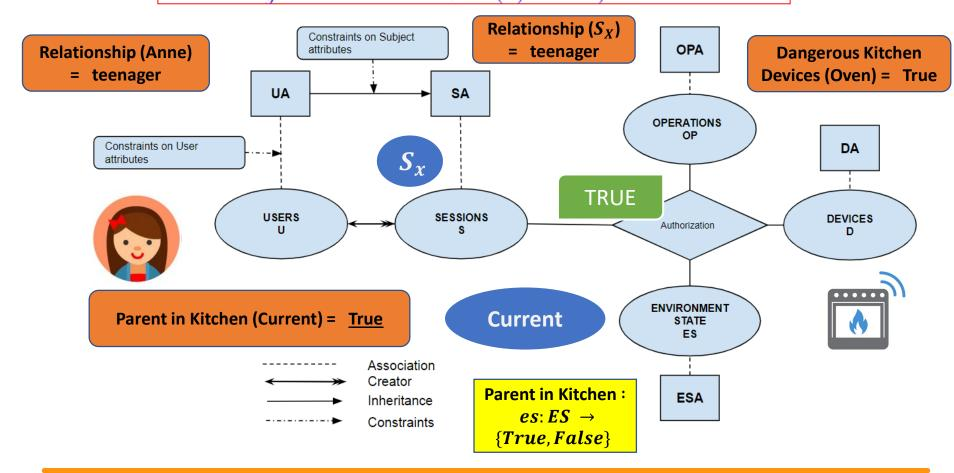


C-SPECC

Center for Security and Privacy Enhanced Cloud Computing

Check the authorization policy:

 $(Relationship(s) = teenager \land ParentInKitchen(current) = True \land DangerouseKitchenDevices(d) = True) \lor$







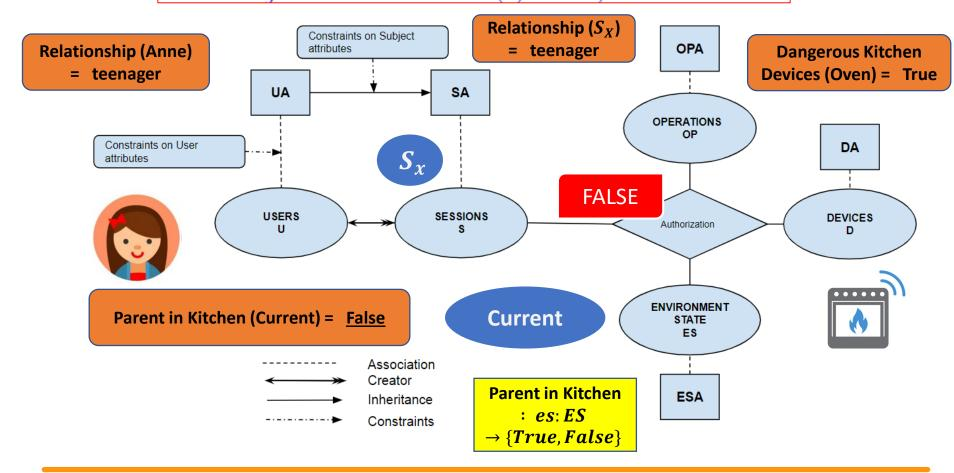




Center for Security and Privacy Enhanced Cloud Computing

Check the authorization policy:

 $(Relationship(s) = teenager \land ParentInKitchen(current) = True \land DangerouseKitchenDevices(d) = True) \lor$



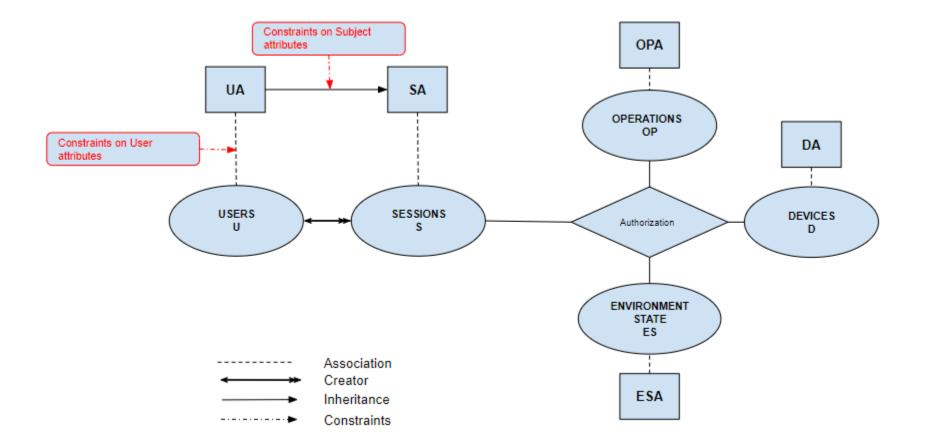




I·C·S

The Institute for Cyber Security











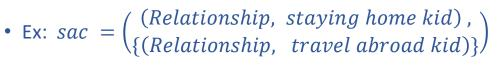
1- Constraints on user attributes: these constraints enforce restrictions on user attributes.

- UAConstraints ⊆ UAP × 2^{UAP}. Constitute a many to many user attribute pair to a subset of mutually exclusive user attribute pairs.
- $Ex: uac = ((Relationship, kid), \{(Adults, True)\})$



2- Constraints on session attributes: these constraints enforce restrictions on session attributes.

SAConstraints ⊆ SAP × 2^{SAP}. Constitute a many to many session attribute pair to a subset of mutually exclusive session attribute pairs.











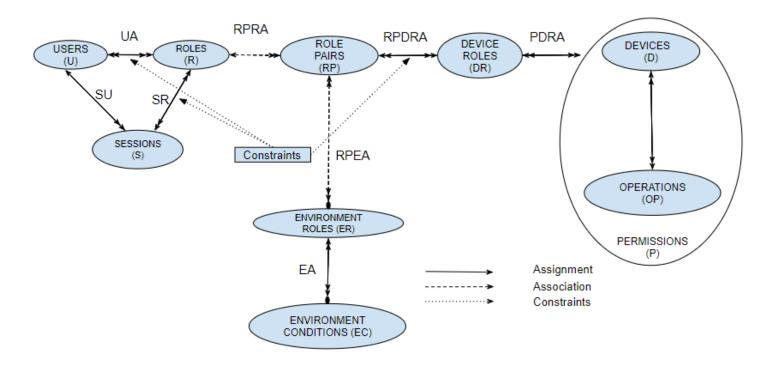
- 1. Design, formalize ABAC based access control model for smart home IoT (HABAC).
- 2. Analyze HABAC model relative to the previously published EGRBAC model [4]. Compare the theoretical expressive power of these models by:
 - a. Introduce HABAC configuration that translates EGRBAC policies in a manner that they can be implemented by HABAC.
 - b. Provide an algorithm to convert an HABAC specification to EGRBAC.
 - c. Discuss the insights for practical deployment of these models resulting from these constructions.



The HABAC Model 3- Constraints

The Institute for Cyber Security





 The main idea in EGRBAC is that a user is assigned to a set of roles and according to the current active sessions, and current active environment roles some role pairs will be active, the user will get access to the permissions assigned to the device roles which are assigned to the current active role pairs.





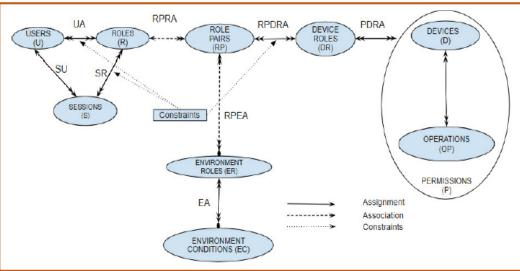


- 1. Design, formalize ABAC based access control model for smart home IoT (HABAC).
- 2. Analyze HABAC model relative to the previously published EGRBAC model [4]. Compare the theoretical expressive power of these models by:
 - a. Introduce HABAC configuration that translates EGRBAC policies in a manner that they can be implemented by HABAC.
 - b. Provide an algorithm to convert an HABAC specification to EGRBAC.
 - c. Discuss the insights for practical deployment of these models resulting from these constructions.

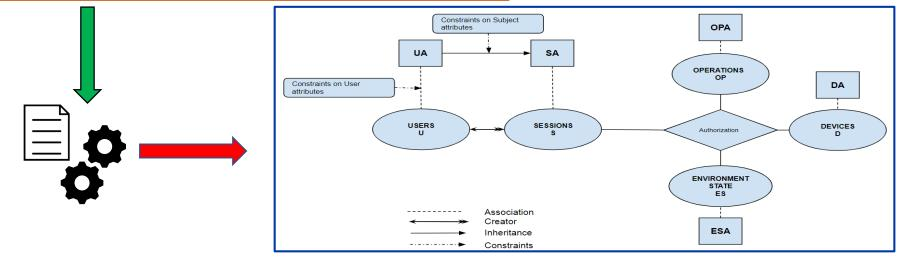




C-SPECC Center for Security and Privacy Enhanced Cloud Computing



The goal is to construct HABAC elements (U, UA, SA, ES, ESA, D, DA, OP, OPA) and the authorization policy function from EGRBAC policy in such a way that the authorizations are the same as those under EGRBAC.









 $-U_{HABAC} = U_{EGRBAC}$ $-UA = SA = \{Relationship\}$ - Relationship : $u \in U_{HABAC} \rightarrow 2^R$ - Relationship : $s \in S \rightarrow 2^R$ - $(\forall u_i \in U_{HABAC})$ [Relationship $(u_i) = \{r_x | (u_i, r_x) \in UA\}$] - $UAConstraint = \{uac_i\}$ - For all $ssdc_i = (r_i, R_i) \in SSDConstraints$: $((Relationship, r_i), UAP_i)$, where UAP_i = uac; {(*Relationship*, r_n) $| r_n \in R_i$ } - SAConstraint = $\{sac_i\}$ - For all $dsdc_i = (r_i, R_i) \in DSDConstraints$: $((Relationship, r_i), SAP_i),$ where SAP_i saci = {(Relationship, r_n) $| r_n \in R_i$ }

- The set of **users** are the same in both systems.
- Roles are expressed through the user attribute *Relationship* in HABAC.
- *Relationship* is a user and a session attribute that takes a user or a session as an input and returns the set of roles assigned to that user or that session
- Static separation of duty constraints *SSDConstraints* are translated into user attributes constraints in HABAC.
- Dynamic separation of duty constraints *DSDConstraints* are translated into subject attributes constraints in HABAC







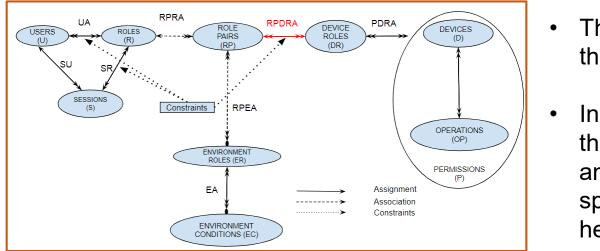
$$\begin{aligned} - ES &= \{Current\} \\ - ESA &= ER \\ (\forall esa_i \in ESA) [esa_i : es \in ES \rightarrow \{True, False\}] \\ - D_{HABAC} &= D_{EGRBAC}, OP_{HABAC} = OP_{EGRBAC} \\ - DA &= OPA = DR \\ - (\forall da_i \in DA) [da : d \in D_{HABAC} \rightarrow \{True, False\}] \\ - (\forall opa_i \in OPA) [opa : op \in OP_{HABAC} \rightarrow \{True, False\}] \\ - (\forall (dr_y \in DR, p_x \in \{p_i | (p_i, dr_y) \in PDRA\})) [dr_y(p_x.op) = True, dr_y(p_x.d) = True] \\ - (\forall (dr_y \in DR, p_y \in \{p_j | (p_j, dr_y) \notin PDRA\})) [dr_y(p_x.op) = False, dr_y(p_x.d) = False] \end{aligned}$$

- Environment roles are translated into atomic environment state attributes.
- Device roles in EGRBAC are translated into atomic operation attributes and atomic device attributes with a range of values equal to {*True*, *False*}.



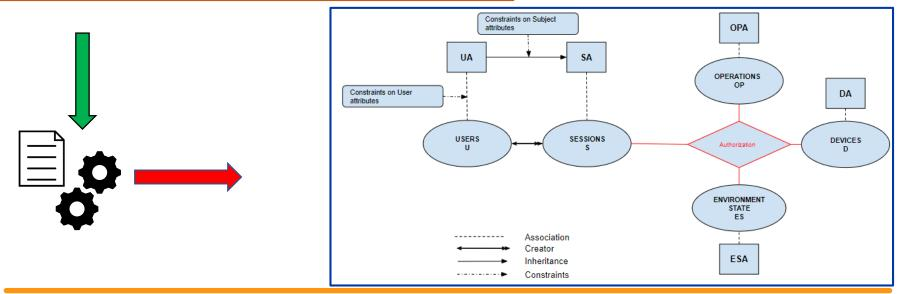
C-SPECC Center for Security and Privacy Enhanced Cloud Computing

Computer Science



The Institute for Cyber Security

- The final step is to construct the authorization policies.
- In EGRBAC it is the *RPDRA* that gives specific role pairs and hence users access to specific device roles and hence permissions.







- For each $rpdra_i = ((r_i, ER_i), dr_i) \in RPDRA$, we construct an authorization policy as following: [Authorization_{op}(s : S, es : ES, d : D) $\equiv Relationship(s) = r_i \land dr_i(op) = True \land (\bigcap_{esa \in ER_i} esa(current) = True) \land dr_i(d) = True$] - The final authorization policy is the disjunction of every created authorization policy.

- Therefore, we translate each $rpdra_i = ((r_i, ER_i), dr_i) \in RPDRA$ into an authorization policy.
- The final authorization policy is the disjunction of every created authorization policy.







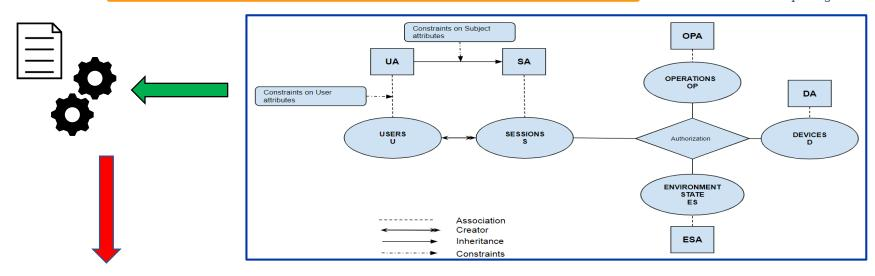
- 1. Design, formalize ABAC based access control model for smart home IoT (HABAC).
- 2. Analyze HABAC model relative to the previously published EGRBAC model [4]. Compare the theoretical expressive power of these models by:
 - a. Introduce HABAC configuration that translates EGRBAC policies in a manner that they can be implemented by HABAC.
 - b. Provide an algorithm to convert an HABAC specification to EGRBAC.
 - c. Discuss the insights for practical deployment of these models resulting from these constructions.

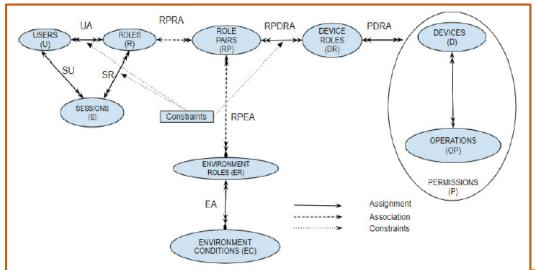


Constructing EGRBAC From HABAC

C·SPECC

Center for Security and Privacy Enhanced Cloud Computing





The goal is to construct EGRBAC elements (U, R, EC, ER, RP, D, OP, P, DR), assignments (UA, EA, PDRA, RPDRA), and associations (RPRA, RPEA) from HABAC policies in such a way that the authorizations are the same as those under HABAC.

© Safwa Ameer

The Institute for Cyber Security



I.C.S

Constructing EGRBAC From HABAC

The Institute for Cyber Security

Center for Security and Privacy Enhanced Cloud Computing

C·SPECC

 $U = \{alex, bob, anne\},\$ $UA = \{Relationship, Location\}$ Relationship: $u: U \rightarrow \{parent, kid, teenager\}$ Location : $u: U \rightarrow \{Kitchen, MasterBedRoom, BedRoom_1, \}$ BedRoom₂, LivingRoom} Relationship(alex) = kidRelationship(anne) = teenagerRelationship(bob) = parent

 $S = \{...\}$ $SA = \{Relationship, Location\}$ Relationship: $s: S \rightarrow \{parent, kid, teenager\}$ Location : $s : S \rightarrow \{Kitchen, Master BedRoom, BedRoom_1, \}$ BedRoom₂, LivingRoom}

 $D = \{TV, PlayStation, Oven, Fridge, FrontDoor\}$ $DA = \{DangerouseKitchenDevices\}$ $DangerouseKitchenDevices : d : D \rightarrow \{True, False\}$ DangerouseKitchenDevices(Oven) = True DangerouseKitchenDevices(Fridge) = False

 $ES = \{Current\}$ $ESA = \{ day, time, ParentInKitchen \}$ $day: es: ES \rightarrow \{S, M, T, W, Th, F, Sa\}$ *time* : *es* : *ES* \rightarrow {*x* | *x* is an hour of a day } $ParentInKitchen : es : ES \rightarrow \{True, False\}$ $OP_{TV} = \{G, PG, \ldots\}$ $OP_{PlayStation} = \{A3, A7, A12, BuyGames, ...\}$ $OP_{Oven} = \{ON, OFF\}$ $OP_{Fridge} = \{Open, Close\}$ $OP_{FrontDoor} = \{Lock, Unlock\}$ $OP = OP_{TV} \cup OP_{PlayStation} \cup OP_{Oven} \cup OP_{Fridge} \cup OP_{FrontDoor}$ $OPA = \{KidsFriendly\}$ KidsFriendly : $op : OP \rightarrow \{True, False\}$ KidsFriendly(G) = KidsFriendly(A3) =KidsFriendly(A7) = TrueKidsFriendly(PG) = KidsFriendly(A12) =KidsFriendly(BuyGames) = False





Authorization_{op} $(s: S, es: ES, d: D) \equiv$ $(Relationship(s) = kid \land ((day(current) \in \{Sa, S\} \land 12 : 00 \leq$ $time(current) \le 19:00 \lor (day(current) \in \{M, T, W, Th, F\} \land 17:$ $00 \le time(current) \le 19:00$) $\land KidsFriendly(op) = True \lor$ $(Relationship(s) = teenager \land ParentInKitchen(current) =$ <u>True∧ DangerouseKitchenDevices(d) = True)∨</u> $(Relationship(s) = teenager \land DangerouseKitchenDevices(d) =$ False)∨ $(Relationship(s) = teenager \land (KidsFriendly(op) =$ $True \lor$ $KidsFriendly(op) = False)) \lor$









First, we convert the authorization policy into a disjunctive normal form (DNF)

Authorization_{op} $(s : S, es : ES, d : D) \equiv$ $(Relationship(s) = kid \land ((day(current) \in \{Sa, S\} \land 12 : 00 \leq$ $time(current) \le 19:00 \lor (day(current) \in \{M, T, W, Th, F\} \land 17:$ $00 \le time(current) \le 19:00$) \land KidsFriendly(op) = True \lor $(Relationship(s) = teenager \land ParentInKitchen(current) =$ $True \land DangerouseKitchenDevices(d) = True) \lor$ $(Relationship(s) = teenager \land DangerouseKitchenDevices(d) =$ False)∨ $(Relationship(s) = teenager \land (KidsFriendly(op) = True \lor$ $KidsFriendly(op) = False)) \lor$ (Relationship(s) = parent)

Authorization_{op} $(s: S, es: ES, d: D) \equiv$ $(Relationship(s) = kid \land day(current) \in \{Sa, S\} \land 12 : 00 \leq$ $time(current) \leq 19:00 \land KidsFriendly(op) = True) \lor$ $(Relationship(s) = kid \land day(current) \in \{M, T, W, Th, F\} \land 17$: $00 \le time(current) \le 19:00 \land KidsFriendly(op) = True) \lor$ $(Relationship(s) = teenager \land ParentInKitchen(current) = True \land$ $DangerouseKitchenDevices(d) = True) \lor$ $(Relationship(s) = teenager \land DangerouseKitchenDevices(d) =$ False) V $(Relationship(s) = teenager \land KidsFriendly(op) = False) \lor$ $(Relationship(s) = teenager \land KidsFriendly(op) = True) \lor$ (Relationship(s) = parent).



Constructing EGRBAC From HABAC 1. From Authorization Policy to Authorization Array

The Institute for Cyber Security

Center for Security and Privacy Enhanced Cloud Computing

C·SPECC

Authorization_{op} $(s : S, es : ES, d : D) \equiv$ $(Relationship(s) = kid \land day(current) \in \{Sa, S\} \land 12 : 00 \leq$ $time(current) \le 19:00 \land KidsFriendly(op) = True) \lor$ $(Relationship(s) = kid \land day(current) \in \{M, T, W, Th, F\} \land 17$: $00 \le time(current) \le 19: 00 \land KidsFriendly(op) = True) \lor$ $(Relationship(s) = teenager \land ParentInKitchen(current) = True \land$ $DangerouseKitchenDevices(d) = True) \lor$ $(Relationship(s) = teenager \land DangerouseKitchenDevices(d) =$ False) 🗸 $(Relationship(s) = teenager \land KidsFriendly(op) = False) \lor$ $(Relationship(s) = teenager \land KidsFriendly(op) = True) \lor$ (Relationship(s) = parent).

- The Next step, is to construct what we call an authorization array AA, from this DNF statement.
- To construct the authorization array, we evaluate every $u_i \in U$, $d_i \in D$, and $op_k \in OP$ combination against each conjunctive clause.
- Whenever a combination satisfies every term (condition) in a conjunctive clause except those ٠ conditions which involve environment state attributes, we create a raw $(u_i, d_i, op_k, current, C)$ for that combination in the authorization array.
- Where, C is the set of session and environment related conditions in the examined conjunctive clause.



Constructing EGRBAC From HABAC 1. From Authorization Policy to Authorization Array

The Institute for Cyber Security



User u	Device d	Operation op	Environment state es	Conditions C
alex	TV	G	current	Х
alex	PS	A3	current	х
alex	PS	A7	current	Х
alex	TV	G	current	Z
alex	PS	A3	current	Z
alex	PS	A7	current	Z
bob	TV	G	current	$\{Relationship(s) = parent\}$
bob	TV	PG	current	$\{Relationship(s) = parent\}$
bob	PS	A3	current	$\{Relationship(s) = parent\}$
bob	PS	A7	current	$\{Relationship(s) = parent\}$
bob	PS	A12	current	$\{Relationship(s) = parent\}$
bob	PS	BuyGames	current	$\{Relationship(s) = parent\}$
bob	Oven	ON	current	$\{Relationship(s) = parent\}$
bob	Oven	OFF	current	$\{Relationship(s) = parent\}$
bob	Fridge	Open	current	$\{Relationship(s) = parent\}$
bob	Fridge	Close	current	$\{Relationship(s) = parent\}$
bob	FrontDoor	Lock	current	$\{Relationship(s) = parent\}$
bob	FrontDoor	Unlock	current	$\{Relationship(s) = parent\}$
anne	TV	G	current	${Relationship(s) = teenager}$
anne	TV	PG	current	${Relationship(s) = teenager}$
anne	PS	A3	current	${Relationship(s) = teenager}$
anne	PS	A7	current	$\{Relationship(s) = teenager\}$

 $\{Relationship(s) = teenager\}$ PS A12current anne PS BuyGames {Relationship(s) = teenager} anne current Oven ONcurrent anne OFFΥ Oven anne current $\{Relationship(s) = teenager\}$ Fridge OPEN anne current Fridge CLOSE {Relationship(s) = teenager} current anne $X = \{Relationship(s) = kid,$

 $\begin{aligned} day(current) &\in \{Sa, S\}, 12:00 \leq time(current) \leq 19:00\}.\\ Y &= \{Relationship(s) = teenager, ParentInKitchen(current) = True\}.\\ Z &= \{Relationship(s) = kid, \\ day(current) \in \{M, T, W, Th, F\}, 17:00 \leq time(current) \leq 19:00\}. \end{aligned}$







- **Input:** HABAC set of users U_{HABAC} , set of devices D_{HABAC} , set of operations OP_{HABAC} , UA, SA, ESA, OPA, DA, and the **authorization array AA**.
- **Output:** EGRBAC components *U*, *R*, *UA*, *EC*, *ER*, *EA*, *RP*, *RPRA*, *RPEA*, *D*, *OP*, *P*, *DR*, *PDRA*, and *RPDRA*.
- Steps:
 - Step 1: Initialization.
 - The set of users, devices, and operations are the same in both systems, hence $U = U_{HABAC}$, $D = D_{HABAC}$, and $OP = OP_{HABAC}$.
 - For every operation op_i, and device d_j pair, where op_i is assigned to d_j by the device manufacturers, create a permission (d_j, op_i).







- Step 2: Create the set of **device roles**.
 - a. Create a device role *dr* for each operation attribute instance, or device attribute instance.
 - b. Create one device role call it remaining permissions *RemPerm* for all the permissions $p_l = (d_i, op_j)$, where d_i is not assigned to any device attributes, and op_i is not assigned to any operation attribute.

Step 3: Construct the permission device role assignment array *PDRA*.

• $PDRA \subseteq P \times DR$, a many-to-many mapping of permissions and DR.



33

Constructing EGRBAC From HABAC 2. From Authorization Array to EGRBAC Approach



	DangerouseKitchenDevices = True	DangerouseKitchenDevice = False	es KidsFriendly = True	KidsFriendly = False	RemPerm
(TV, G)	0	0	1	0	0
(TV, PG)	0	0	0	1	0
(PlayStation, A3)	0	0	1	0	0
(PlayStation, A7)	0	0	1	0	0
(PlayStation, A12)	0	0	0	1	0
(PlayStation, BuyGames)	0	0	0	1	0
(Oven, ON)	1	0	0	0	0
(Oven, OFF)	1	0	0	0	0
(Fridge, Open)	0	1	0	0	0
(Fridge, Close)	0	1	0	0	0
(FrontDoor,Lock)	0	0	0	0	1
(FrontDoor, Unlock)	0	0	0	0	1

For every PDRA[i, j] = 1, add the pair (p_i, dr_i) to the set PDRA of EGRBAC.

The Institute for Cyber Security







Step 4: Construct the user device role authorization array *UDRAA* from the **authorization array** *AA*, and the permission device role assignment array *PDRA*.

UDRAA ⊆ U × DR, a many-to-many mapping between users and device roles



I C S Constructing EGRBAC From HABAC 2. From Authorization Array to EGRBAC Approach

The Institute for Cyber Security

User u	Device d	Operation op	Environment state es	Conditions C			
alex	TV	G	current	Х			
alex	PS	A3	current	Х			
alex	PS	A7	current	Х			
alex	TV	G	current	Z			
alex	PS	A3	current	Z			
alex	PS	A7	current	Z			
bob	TV	G	current	$\{Relationship(s) = parent\}$			
bob	TV	PG	current	$\{Relationship(s) = parent\}$			
bob	PS	A3	current	$\{Relationship(s) = parent\}$			
bob	PS	A7	current	$\{Relationship(s) = parent\}$			
bob	PS	A12	current	$\{Relationship(s) = parent\}$			
bob	PS	BuyGames	current	${Relationship(s) = parent}$			
bob	Oven	ON	current	$\{Relationship(s) = parent\}$			
bob	Oven	OFF	current	$\{Relationship(s) = parent\}$			
bob	Fridge	Open	current	$\{Relationship(s) = parent\}$			
bob	Fridge	Close	current	$\{Relationship(s) = parent\}$			
bob	FrontDoor	Lock	current	$\{Relationship(s) = parent\}$			
bob	FrontDoor	Unlock	current	$\{Relationship(s) = parent\}$			
anne	TV	G	current	${Relationship(s) = teenager}$			
anne	TV	PG	current	${Relationship(s) = teenager}$			
anne	PS	A3	current	${Relationship(s) = teenager}$			
anne	PS	A7	current	${Relationship(s) = teenager}$			
anne	PS	A12	current	${Relationship(s) = teenager}$			
anne	PS	BuyGames	current	${Relationship(s) = teenager}$			
anne	Oven	ON	current	Y			
anne	Oven	OFF	current	Y			
anne	Fridge	OPEN	current	${Relationship(s) = teenager}$			
anne	Fridge	CLOSE	current	${Relationship(s) = teenager}$			
$X = \{Relationship(s) = kid, \\ day(current) \in \{Sa, S\}, 12: 00 \le time(current) \le 19: 00\}.$							
$Y = \{Relationship(s) = teenager, ParentInKitchen(current) = True\}.$							
$Z = \{Relationship(s) = kid,$							
$\sum - \{\operatorname{Retationship}(s) - \operatorname{Reta}, \}$							

 $day(current) \in \{M, T, W, Th, F\}, 17: 00 \leq time(current) \leq 19: 00\}$.

 $PDRA \subseteq P \times DR$

C·SPECC

Center for Security and Privacy Enhanced Cloud Computing

		DangerouseKitchenDevices = True	DangerouseKitchenDevices = False	KidsFriendly = True	KidsFriendly = False	RemPerm			
I	alex	0	0	$\{X, Z\}$	0	0			
	bob	{{Relationship(s) = parent}}	{{Relationship(s) = parent}}	{{Relationship(s) = parent}}	{{Relationship(s) = parent}}	{{Relationship(s) = parent}}			
	anne	$\{Y\}$	{{Relationship(s) = teenager}}	{{Relationship(s) = teenager}}	{{Relationship(s) = teenager}}	0			
I	$X = \{Relationship(s) = kid,$								
I	$day(current) \in \{Sa, S\}, 12: 00 \le time(current) \le 19: 00\}.$								
I	Y = {Relationship(s) = teenager, ParentInKitchen(current) = True}.								
I	$7 - \{Relationship(s) - kid\}$								

 $Z = \{Relationship(s) = kid,$ $day(current) \in \{M, T, W, Th, F\}, 17: 00 \le time(current) \le 19: 00\}$.





Constructing EGRBAC From HABAC 2. From Authorization Array to EGRBAC Approach



Step 5: Construct the rest of EGRBAC elements (R, EC, ER, RP), assignments (UA, EA, RPDRA), and associations (RPRA, RPEA) by following our proposed EGRBAC users and environment roles constructing Algorithm.

	DangerouseKitchenDevices = True	DangerouseKitchenDevices = False	KidsFriendly = True	KidsFriendly = False	RemPerm		
alex	0	0	$\{X, Z\}$	0	0		
bob	{{Relationship(s) = parent}}	{{Relationship(s) = parent}}	{{Relationship(s) = parent}}	{{Relationship(s) = parent}}	$\{\{Relationship(s) = parent\}\}$		
anne	{Y}	{{Relationship(s) = teenager}}	{{Relationship(s) = teenager}}	{{Relationship(s) = teenager}}	0		
$\begin{split} X &= \{Relationship(s) = kid, \\ day(current) \in \{Sa, S\}, 12:00 \leq time(current) \leq 19:00\}. \\ Y &= \{Relationship(s) = teenager, ParentInKitchen(current) = True\}. \\ Z &= \{Relationship(s) = kid, \\ day(current) \in \{M, T, W, Th, F\}, 17:00 \leq time(current) \leq 19:00\}. \end{split}$							

- The main idea is to loop through the columns of UDRAA, each column is corresponding to different user's access rights to a specific device role.
- Inside each columns loop through the fields of different rows to extract and construct different EGRBAC components.







For example, in this case, the algorithm do the following:

- a. Create a user role r_m which corresponds to accessing this column device role when Y satisfied.
- b. Create an environment role er_x , and an environment condition ec_x and assign them to each other. These environment role, and environment condition correspond to the environment attribute (*ParentInKiitchen*).
- Define a role pair rp_z , where rp_z , $r = r_m$, and rp_z , $ER = \{er_x\}$. C.
- Assign the role pair rp_z to the device role corresponding to this column. d.
- Finally, assign the role r_m to the user corresponding to this raw. e.

	DangerouseKitchenDevices = True
anne	{Y}

 $Y = \{Relationship(s) = teenager, ParentInKitchen(current) = True\}.$







- The algorithm do the same for all the entries in the UDRAA. ٠
- By the end of this algorithm, all the EGRBAC elements (U, R, EC, ER, RP, D, OP, P, DR), ٠ assignments (UA, EA, PDRA, RPDRA), and associations (RPRA, RPEA) will be constructed.

Step 6: Finally, we merge similar roles.

	DangerouseKitchenDevices = True	DangerouseKitchenDevices = False	KidsFriendly = True	KidsFriendly = False	RemPerm	
alex	0	0	$\{X, Z\}$	0	0	
bob	{{Relationship(s) = parent}}	{{Relationship(s) = parent}}	{{Relationship(s) = parent}}	{{Relationship(s) = parent}}	$\{\{Relationship(s) = parent\}\}$	
anne	$\{Y\}$	$\{\{Relationship(s) = teenager\}\}$	{{Relationship(s) = teenager}}	{{Relationship(s) = teenager}}	0	
$\begin{split} X &= \{Relationship(s) = kid, \\ day(current) \in \{Sa, S\}, 12:00 \leq time(current) \leq 19:00\}. \\ Y &= \{Relationship(s) = teenager, ParentInKitchen(current) = True\}. \\ Z &= \{Relationship(s) = kid, \\ day(current) \in \{M, T, W, Th, F\}, 17:00 \leq time(current) \leq 19:00\}. \end{split}$						





- 1. Design, formalize ABAC based access control model for smart home IoT (HABAC).
- 2. Analyze HABAC model relative to the previously published EGRBAC model [4]. Compare the theoretical expressive power of these models by:
 - a. Introduce HABAC configuration that translates EGRBAC policies in a manner that they can be implemented by HABAC.
 - b. Provide an algorithm to convert an HABAC specification to EGRBAC.
 - c. Discuss the insights for practical deployment of these models resulting from these constructions.

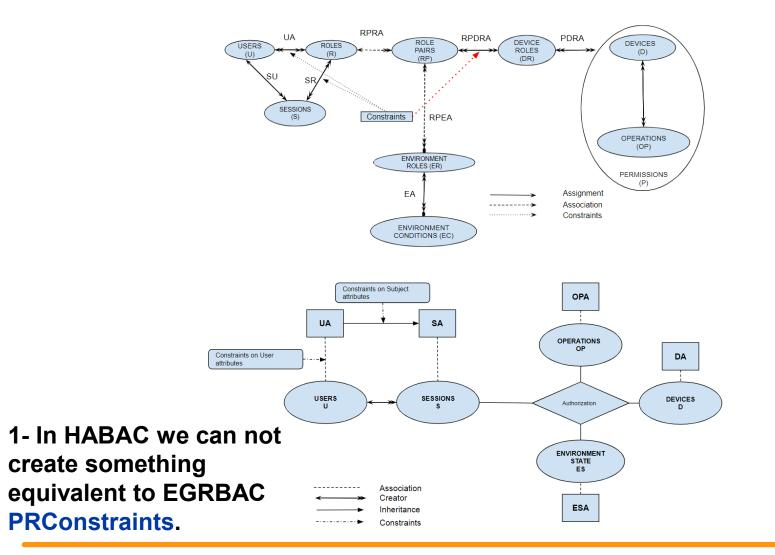




HABAC Vs EGRBAC



Center for Security and Privacy Enhanced Cloud Computing



© Safwa Ameer

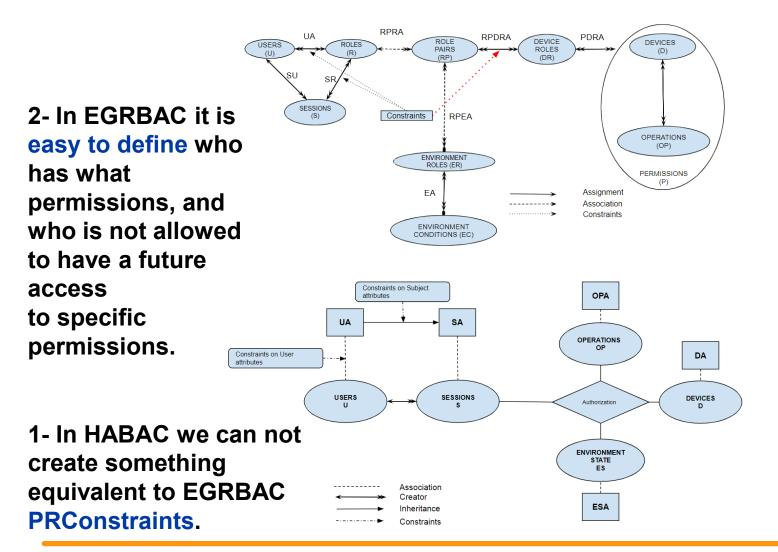




HABAC Vs EGRBAC



Center for Security and Privacy Enhanced Cloud Computing



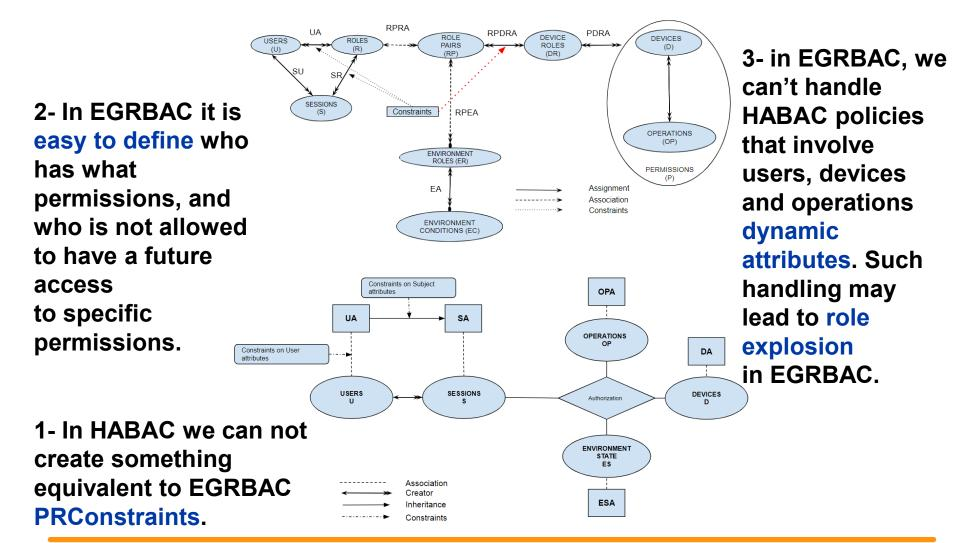
© Safwa Ameer





HABAC Vs EGRBAC









Conclusion



- We introduce HABAC access control model for smart home IoT.
- It is a dynamic, fine grained ABAC based model that captures different attributes of users, environment, operations, and devices.
- We provide a use case scenario demonstration. Moreover, we compare the theoretical expressive power of our model to EGRBAC which is a dynamic contextual aware RBAC based access control model. We do that by providing approaches for converting an HABAC specification to EGRBAC and vice versa.
- In conclusion, we believe that a hybrid model retaining HABAC and EGRBAC features may be the most suitable for smart home IoT, and likely more generally.















Thank You

